creating and importing staff/resident CSVs to Coolcare

CoolCare offers the ability to upload multiple staff or residents all at once using the **Import CSV** option. This guide will explain how to create the CSVs using our templates and then upload them to CoolCare.

CSV upload templates

As the uploads require the data within a certain format for CoolCare to import, we have created template files for you to follow. This are formatted to only allow you enter data the same way CoolCare would let you, ensuring it is correct for uploading. They can be found here:

Click here to access the Staff upload template

Click here to access the Resident upload template

staff upload template

The staff upload template includes all the information needed to create a new staff member; including general information, contact details, next of kin and payroll information.

4	A	В	С	D	E	F	G	н	1	J	K	L	M	N	0	Р	Q	
	Do not move, change, delet				1		_			-		-			-		-	
	All fields in Red are mandate	ory and case	sensitive		•													
	Enter all dates in DD/MM/Y	YYY																
	Title	First Name	Last Name	Postion	Department	Sex	Ethnic Origin	DOB	Start Date	Payroll Number	Address1	Address2	Address3	Address4	Address5	Telephone	Mobile	NOK
	Miss	Sarah	Smith	Carer	Care	Female	White British	01/02/1952	05/05/2015	555444555	1 White Hou	sturton	Leeds	LS3 IRY		0113 2587458	07558558558	Peter
1																		
;																		
	STAFFCSV	+								: •								

The template only allows you to enter information in the format CoolCare will allow, some fields will be drop down selections such as **Title**, others will only allow a certain number of characters or be in a certain format i.e., **DOB**. The template includes a header on each column as well as an example underneath. Any column header that is in red is a required field and will need information for it to be entered in to CoolCare, all others are optional. When you click an empty field any formatting rules will be shown and you will be given a prompt if the field breaks any formatting rules.



T +44 (0) 113 385 3853 W coolcare.co.uk E info@coolcare.co.uk

1

Enter Ethnic Origin Enter Ethnic Origin Max of 30 characters	

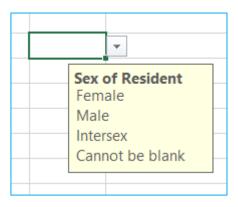
Ethnic Origin			×
	nter Ethnic Origin ax of 30 characters		_
Re	try Cancel	Help	

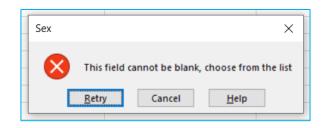
resident upload template

The resident upload template includes all the information needed to create a new resident in the home; including general information, funding/care type and next of kin contact information.

A1 •	×	/ fx	Do not mov	e, change, i	delete or add in o	olumns.						
			D				н	I	L 1	<u>к</u>	ι ι	м
1 Do not move, cl									,	N N	L	
2 All fields in Red			in conditions.									
B Enter all dates i												
4 Room Number			First Name	Last Name	Admission Date	DOB	Sex	Funding Type	Permanency Type	Care Type	Marital Status	National Insurance
5												
6												
7												
8												
9												
10												
11												
12												
13												
14												
15												
16												
17												
18												
19												
20												
21												
22												
23												
24												
25												
26												
27												
28												
6 6 7 7 7 7 7 7 7 7 7 7 7 7 7												
30												
32												
			1	1		1		1	1	1	1	

The template only allows you to enter information in the format CoolCare will allow, some fields will be drop down selections such as **Title**, others will only allow a certain number of characters or be in a certain format i.e., **DOB**. The template includes a header on each column as well as an example underneath. Any column header that is in red is a required field and will need information for it to be entered in to CoolCare, all others are optional. When you click an empty field any formatting rules will be shown and you will be given a prompt if the field breaks any formatting rules.







saving the data in CSV format

Once you have filled out the data according to the template the next step is to ensure it is in the correct file format for CoolCare to import. Importing the template file will not work as this includes the column headers and example data. You will need to:

- Select the data you have inputted on the template file. (Row 6 and below, columns A-BC for staff, columns A-AJ for residents)
- Copy this data and paste it into a blank excel spreadsheet
- Save the new spreadsheet with the pasted data as a CSV (Comma delimited) (*.csv) file

Excel Workbook (*.xlsx)	
Excel Macro-Enabled Workbook (*.xlsm)	
Excel Binary Workbook (*.xlsb)	
Excel 97-2003 Workbook (*.xls)	
CSV UTF-8 (Comma delimited) (*.csv)	
XML Data (*.xml)	
Single File Web Page (*.mht;*.mhtml)	
Web Page (*.htm;*.html)	
Excel Template (*.xltx)	
Excel Macro-Enabled Template (*.xltm)	
Excel 97-2003 Template (*.xlt)	
Text (Tab delimited) (*.txt)	
Unicode Text (*.txt)	
XML Spreadsheet 2003 (*.xml)	
Microsoft Excel 5.0/95 Workbook (*.xls)	
CSV (Comma delimited) (*.csv)	
Formatted Text (Space delimited) (*.prn)	
Text (Macintosh) (*.txt)	
Text (MS-DOS) (*.txt)	
CSV (Macintosh) (*.csv)	
CSV (MS-DOS) (*.csv)	
DIF (Data Interchange Format) (*.dif)	
SYLK (Symbolic Link) (*.slk)	
Excel Add-in (*.xlam)	
Excel 97-2003 Add-in (*.xla)	
PDF (*.pdf)	
XPS Document (*.xps)	
Strict Open XML Spreadsheet (*.xlsx)	
OpenDocument Spreadsheet (*.ods)	
Excel Workbook (*.xlsx)	

This new file you have saved will be the one you import to CoolCare.



importing the CSV file to Coolcare

Now that you have the file ready, you can import it to CoolCare. Navigate to the **Staff Records** or **Resident Records** page within CoolCare and the **Import CSV** button can be found at the top of the staff/resident list.

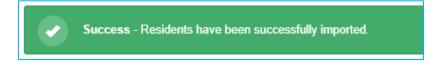


Reside	nt R	ecord	S
Current	•	+ Insert	Import CSV

Click the **Import CSV** button and select the file you created. The system will only recognise .CSV files, so they should be the only ones available to select.

e ^ _ Na	ame	Date modified	Туре	Size	
	ResidentCSVTest.csv	30/04/2021 15:58	Microsoft Excel C		1 KB
* Q	3 StaffCSVTest.csv	22/04/2021 10:05	Microsoft Excel C		1 KB
*					
*					
*					
* /s					
р					
÷.					
~					
File name:				~	Microsoft Excel Comma Separa 🗸
					Open Cancel

If the upload is successful, you will see the staff/resident list update with the new staff or residents you have imported, as well as the following message at the top of the page.



If the upload fails you will be given an error message explaining which row and field has stopped the upload from being successful. The tables below contain each error message and an example of the data that would cause that error.



staff upload errors

Position	Column	Data	Error message
1	Title	Ds	Line 1: Title must be one of the following: Dame, Dr, Miss, Mr, Mrs, Ms, Mx, Sir
1	Title	(Blank)	Line 1: Title is required
2	Forename	ThisForenameIsTooLong ToBeAccepted	Line 1: First Name must be no longer than 30 characters
2	Forename	(Blank)	Line 1: First Name is required
3	Surname	ThisSurnameIsTooLongT oBeAccepted	Last Name must be no longer than 40 characters
3	Surname	(Blank)	Line 1: Last Name is required
4	Position	Positionistoolonglong	Line 1: The position supplied is not valid
5	Departmen t	DepartmentistoolongDep artmentis	Line 1: Department must be no longer than 30 characters
5	Departmen t	(Blank)	Line 1: Department is required
6	Sex	Males	Line 1: Sex must be one of the following: Male, Female, Intersex
7	Ethnic Origin	EthnicOriginLonglongEth nicOrigi	Line 1: Ethnic Origin must be no longer than 30 characters
8	Date of birth	30/13/1991	Line 1: DOB date format is incorrect. Please supply dates in the following format: DD/MM/YYYY
9	start date	12-12-2020	Line 1: Start Date format is incorrect. Please supply dates in the following format: DD/MM/YYYY
10	Payroll Number	thisIsAPayrollNumberOv er20Chars	Line 1: Payroll Number must be no longer than 20 characters
11	Address1	ThisAddressLineIsTooLo ngAndShouldNotBeUsed	Line 1: Address1 must be no longer than 30 characters
12	Address2	ThisAddressLineIsTooLo ngAndShouldNotBeUsed	Line 1: Address2 must be no longer than 30 characters
13	Address3	ThisAddressLineIsTooLo ngAndShouldNotBeUsed	Line 1: Address3 must be no longer than 30 characters
14	Address4	ThisAddressLineIsTooLo ngAndShouldNotBeUsed	Line 1: Address4 must be no longer than 30 characters
15	Address5	ThisAddressLineIsTooLo ngAndShouldNotBeUsed	Line 1: Address5 must be no longer than 30 characters
16	Telephone	01234567890123456790	Line 1: Telephone must be no longer than 20 characters
17	Mobile	01234567890123456790	Line 1: Mobile must be no longer than 20 characters
18	Nok Name	(Over 100 characters)	Line 1: NOK Name must be no longer than 100 characters
19	NOK address 1	ThisNextOfKinAddressLi neIsTooLongAndShould NotBeUsed	Line 1: NOK Address1 must be no longer than 50 characters
20	NOK address 2	ThisNextOfKinAddressLi neIsTooLongAndShould NotBeUsed	Line 1: NOK Address2 must be no longer than 50 characters



21	NOK address 3	ThisNextOfKinAddressLi neIsTooLongAndShould NotBeUsed	Line 1: NOK Address3 must be no longer than 50 characters
22	NOK address 4	ThisNextOfKinAddressLi nelsTooLongAndShould NotBeUsed	Line 1: NOK Address4 must be no longer than 50 characters
23	NOK address 5	ThisNextOfKinAddressLi nelsTooLongAndShould NotBeUsed	Line 1: NOK Address5 must be no longer than 50 characters
24	NOK day telephone	01234567890123456790 01234567890123456790 0123456790	Line 1: NOK Day Telephone must be no longer than 50 characters
25	NOK evening telephone	01234567890123456790 01234567890123456790 0123456790	Line 1: NOK Evening Telephone must be no longer than 50 characters
26	NOK Mobile	01234567890123456790 01234567890123456790 0123456790	Line 1: NOK Mobile must be no longer than 50 characters
27	NOK relationshi p	ThisNOKRelationshipFiel dIsTooLong	Line 1: NOK Relationship must be no longer than 30 characters
28	Marital Status	ivil Partnership	Line 1: Marital Status must be one of the following: Divorced/Dissolved, Married/Civil Partnership, Not Disclosed, Separated, Single, Widowed/Surviving Civil Partner
29	National insurance number	AB 12 34 56 C	Line 1: National Insurance Number must not contain spaces
30	End Date	12/12-2020	Line1: End Date format is incorrect. Please supply dates in the following format: DD/MM/YYYY
31	Hours Per Week	Forty	Line1: Hours Per Week must be a number
31	Hours Per Week	(Blank)	Line1: Both Weekly Hours and Average Days Per Week must either be set or not set at all
32	Average Days Per Week	Five	Line1: Average Days Per Week must be a number
32	Average Days Per Week	(Blank)	Line1: Both Weekly Hours and Average Days Per Week must either be set or not set at all
33	name of bank	ThisBankNameIsTooLon g	Line 1: Name of Bank must be no longer than 20 characters
34	bank account name	ThisBankAccountNameIs TooLongToWork	Line 1: Bank Account Name must be no longer than 30 characters
35	bank sort code	12345678912	Line 1: Bank Sort Code must be no longer than 10 characters
36	bank account number	01234567890	Line 1: Bank Account Number must be no longer than 10 characters
37	Notes	(input longer than 4000 characters)	Line 1: Notes must be no longer than 4000 characters



resident upload errors

Position	Column	Data	Error message
1	Room Number	1234567890123456789012 345678901	Line 1: Room Number must be no longer than 30 characters
1	Room Number	(blank)	Line 1: Room Number is required
2	Bed	AB	Line 1: Bed must be no longer than 1 character
2	Bed	(blank)	Line 1: Bed is required
3	Title	Ds	Line 1: Title must be one of the following: Dame, Dr, Miss, Mr, Mrs, Ms, Mx, Sir
3	Title	(blank)	Line 1: Title is required
4	Forenam e	ThisIsAForenameThatIsTo oLongAndShouldNotBeUse d	Line 1: First Name must be no longer than 30 characters
4	Forenam e	(blank)	Line 1: First Name is required
5	Surname	ThisIsASurnameThatIsToo LongAndShouldNotBeUsed	Line 1: Last Name must be no longer than 40 characters
5	Surname	(blank)	Line 1: Last Name is required
6	Admissio n Date	67/12/2023	Line 1: Admission date format is incorrect. Please supply dates in the following format: DD/MM/YYYY
6	Admissio n Date	(blank)	Line 1: Admission date is required
7	DOB	30/13/1991	Line 1: DOB date format is incorrect. Please supply dates in the following format: DD/MM/YYYY
7	DOB	30/10/2900	Line 1: Resident Date of Birth cannot set to a date in future
8	Sex	males	Line 1: Sex must be one of the following: Male, Female, Intersex
9	Funding Type	thisIsNotAFundingType	Line 1: Funding Type does not exist
9	Funding Type	(blank)	Line 1: Funding Type is required
10	Permane ncy Type	(201 or more characters)	Line 1: Permanency Type must be no longer than 200 characters



10	Permane ncy Type	(blank)	Line 1: Permanency Type is required
11	Care Type	CareTypeCannot20Chars	Line 1: Care Type must be no longer than 20 characters
11	Care Type	(blank)	Line 1: Care Type is required
12	Marital Status	Divorced	Line 1: Martial Status must be one of the following: Not Disclosed, Single, Divorced/Dissolved, Married/Civil Partnership, Separated, Widowed/Surviving Civil Partner
12	Marital Status	(blank)	Line 1: Martial Status is required
13	National Insuranc e	012345678901234567890	Line 1: National Insurance must be no longer than 20 characters
14	NOK title	Ds	Line 1: NOK Title must be one of the following: Dame, Dr, Miss, Mr, Mrs, Ms, Mx, Sir
15	NOK First Name	(51 or more characters)	Line 1: NOK First Name must be no longer than 50 characters
16	NOK Last Name	(101 or more characters)	Line 1: NOK Last Name must be no longer than 100 characters
17	NOK Relation ship	ThisIsARelationshipThatIsT oLong	Line 1: NOK Relationship must be no longer than 30 characters
18	NOK address line 1	ThisNextOfKinAddressLinel sTooLongAndShouldNotBe Used	Line 1: NOK Address1 must be no longer than 50 characters
19	NOK address line 2	ThisNextOfKinAddressLinel sTooLongAndShouldNotBe Used	Line 1: NOK Address2 must be no longer than 50 characters
20	NOK address line 3	ThisNextOfKinAddressLinel sTooLongAndShouldNotBe Used	Line 1: NOK Address3 must be no longer than 50 characters
21	NOK address line 4	ThisNextOfKinAddressLinel sTooLongAndShouldNotBe Used	Line 1: NOK Address5 must be no longer than 50 characters
22	NOK Postcod e	ThisNextOfKinPostcodeLin eIsTooLongAndShouldNot BeUsed	Line 1: NOK Postcode must be no longer than 50 characters
23	NOK Day Telepho ne	ThisNextOfKinDayTelepho neIsTooLongAndShouldNot BeUsed	Line 1: NOK Day Telephone must be no longer than 50 characters



24	NOK Evening Telepho ne	ThisNextOfKinNightTeleph onelsTooLongAndShouldN otBeUsed	Line 1: NOK Evening Telephone must be no longer than 50 characters
25	NOK Mobile	ThisNextOfKinDayMobileP honeIsTooLongAndShould NotBeUsed	Line 1: NOK Mobile must be no longer than 50 characters
26	NOK Email	(Over 100 characters)	Line 1: NOK Email must be no longer than 100 characters

